

Industry and Market Trends 2017

Author: Bärbel Epp, solrico

Email: epp@solrico.com, www.solrico.com



Solrico – global solar market research network focusing on the solar thermal sector



What is the Global Status Report?

- Annual policy advocacy report about the status of all renewable energies including efficiency on 325 pages (including 80 pages endnotes)
- Launch around the world in several events plus press releases in 12 languages with the key message:

 Transformation is picking up speed in the power sector, but urgent action is required in heating, cooling and transport
- > 70,000 downloads over the year



What is worth reading in the GSR?



Acknowledgements	10
Foreword	15
Executive Summary	16
Renewable Energy Indicators 2017	19
Top 5 Countries Table	25

N 1		
U	GLOBAL OVERVIEW	

Global Overview	29
Heating and Cooling	3
Transport	38
Power	40



Policy Landscape	49
Targets	52
Heating and Cooling	54
Transport	56
Power	59
Integrating Policies	61
Sector Coupling and System-Wide Transformation	62

MARKET AND INDUSTRY TRENDS

Bioenergy	6
Geothermal Power and Heat	7
Hydropower	8
Ocean Energy	8
Solar Photovoltaics (PV)	9
Concentrating Solar Thermal Power (CSP)	10
Solar Thermal Heating and Cooling	10
Wind Power	10

DISTRIBUTED RENEWABLES FOR ENERGY ACCESS

Distributed Renewables for Energy Access	125
Overview of Energy Access	126
Technologies and Markets	128
Investment and Financing	133
Business Models	135
Policy Developments	136
International Initiatives and Programmes	137
Outlook	137

1 INVESTMENT FLOWS

Investment Flows	13
Investment by Economy	14
Investment by Technology	14
Investment by Type	14
Renewable Energy Investment in Perspective	14
Sources of Investment	1/1

ENERGY SYSTEMS INTEGRATION AND ENABLING TECHNOLOGIES

Energy Systems Integration and Enabling Technologies	149	
Challenges of Energy Systems Integration		
Integrating Variable Renewable Electricity	151	
Technologies for Systems Integration	157	
Energy Storage	158	
Heat Pumps	160	
Electric Vehicles	161	

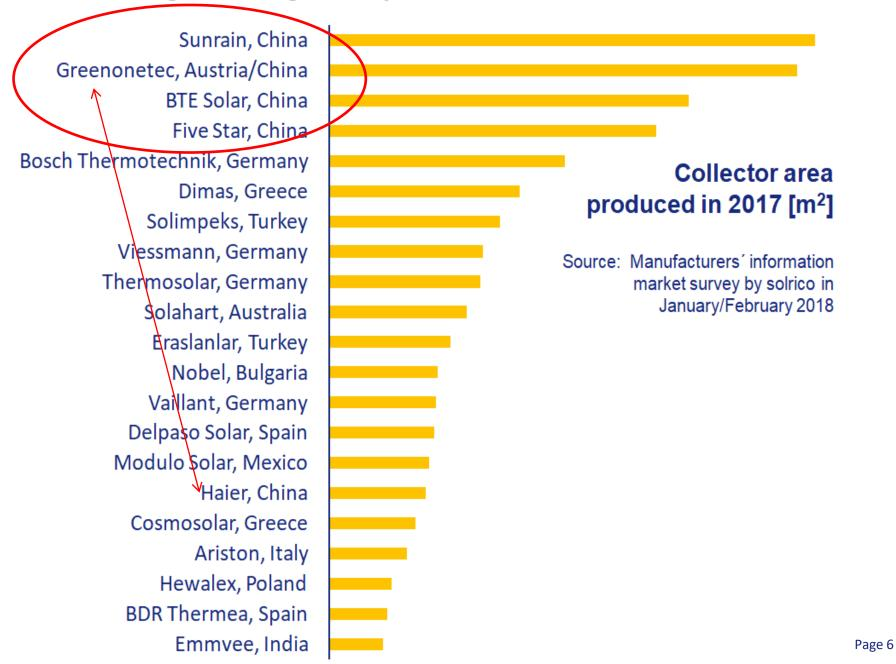
ENERGY EFFICIENCY

Overview	16
Electricity Generation	16
Buildings	16
Industry	17
Transport	17

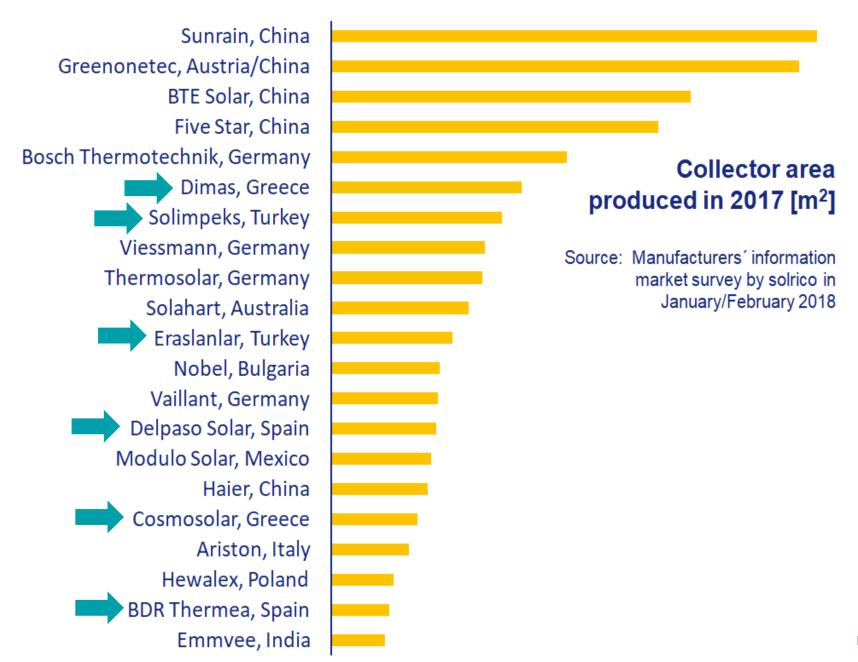


RANKING OF THE LARGEST FLAT PLATE COLLECTOR MANUFACTURERS

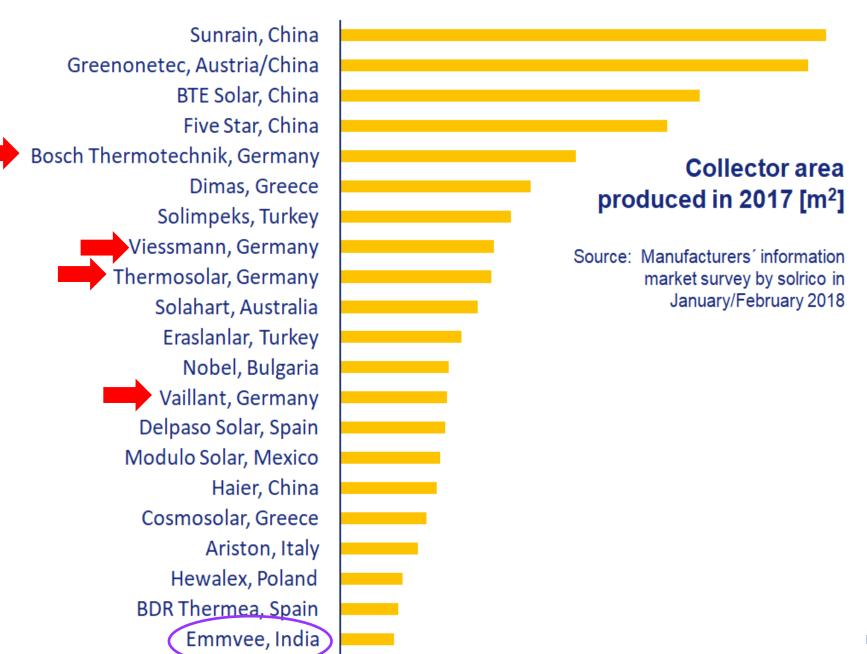
Ranking of the largest flat plate collector manufacturers worldwide



Ranking of the largest flat plate collector manufacturers worldwide



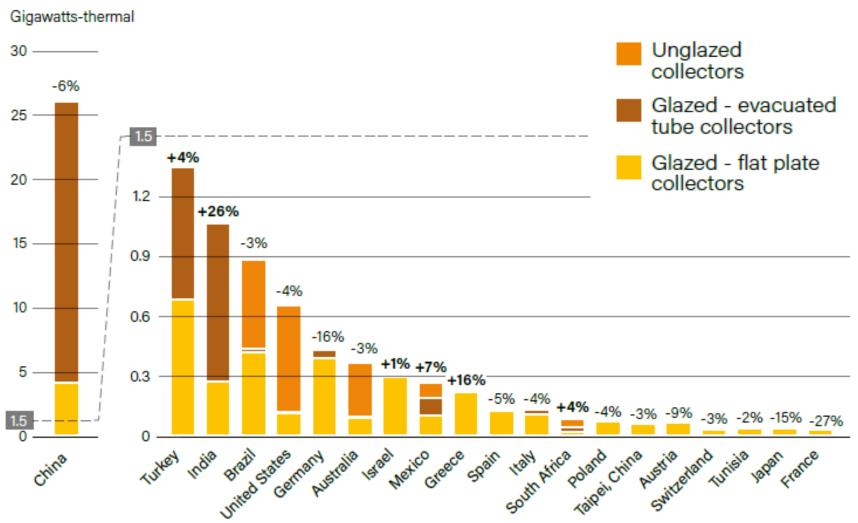
Ranking of the largest flat plate collector manufacturers worldwide



Market development 2017 in the largest markets



FIGURE 31. Solar Water Heating Collector Additions, Top 20 Countries for Capacity Added, 2017



Strategic industry cooperations











Sources: Greenonetec, Absolicon, Arcon-Sunmark gazeta.uz



RECORD YEAR OF NEW SHIP INSTALLATIONS





➤ 635 SHIP systems (end of 2017)

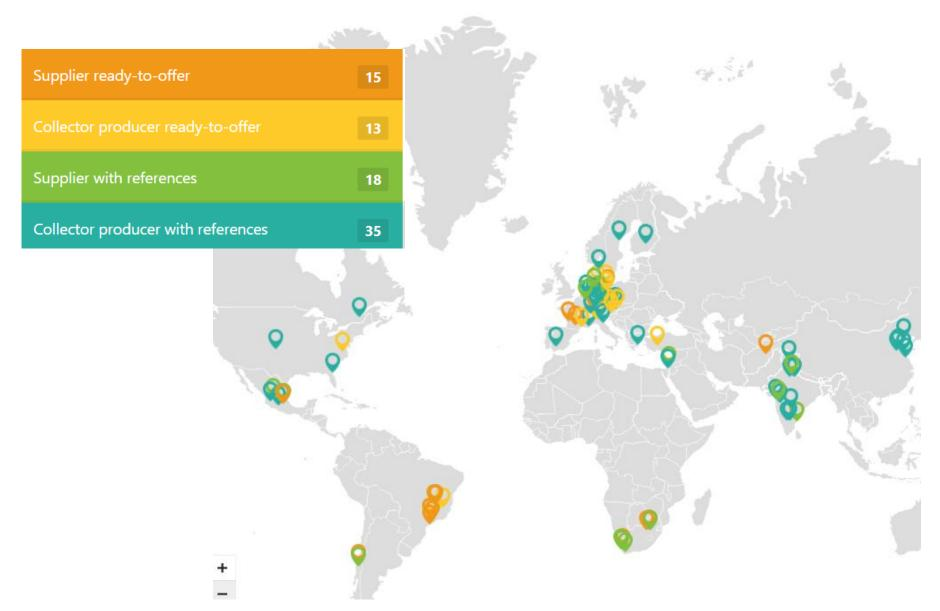
125 SHIP systems (end of 2012)

Source: Solar-payback.com

+110 SHIP
systems
in 19 countries in 2017
from 35 different SHIP
suppliers

SHIP Supplier World Map on solar-payback.com





SHIP Supplier World Map on solar-payback.com







Drivers for SHP market	Barriers for SHIP market
Economic competitiveness (India, Mexico)	Low awareness for SHIP among industry
Large and committed supply chain	Little visibility of existing systems
Direct subsidies (India, France, Germany)	Low fossil fuel prices
Clainer air by compensation of steam coal boilers	Industrial customer ask for short payback times
"The market is huge. More SHIP plants should be installed to replace the coal and gas boilers to reduce the carbon emissions"	"Every project is a customer education process and requires project specific engineering"

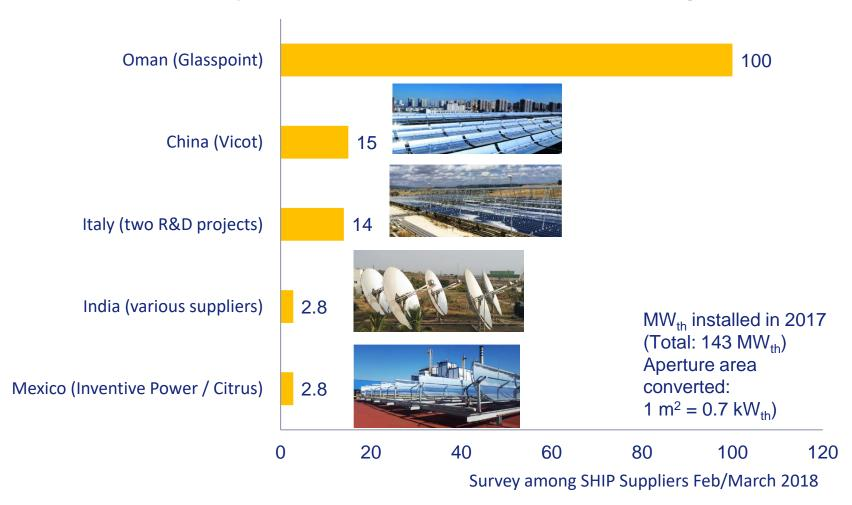
Survey among SHIP Suppliers Feb/March 2018



CONCENTRATING TECHNOLOGIES INCREASINGLY USED FOR SOLAR HEAT



New capacity 2017 installed with solar concentrating collectors





INCENTIVES FOR SOLAR DISTRICT HEATING IN EUROPE

New policies for solar district heating



"Solar district heating is the most cost-effective way to decarbonise the building sector"

An increasing number of countries support installation and modernisation of district heating networks with a high share of renewables:

- Austria: Since 2000 the Austrian Energy and Climate Fund large-scale solar district heating plants up to 10,000 m² with 20 to 40 % of the investment costs depending on the size of the plant. <u>Climate Fund</u>
- France: Since June 2015 Ademe offers tenders which subsidise collector fields above 500 m² for district heating when at least 50 % is covered by solar, biomass or waste heat. Ademe
- Italy: Since January 2016 the national subsidy scheme Conto Termico subsidises collector fields up to 2,500 m² (beforehand only up to 1,000 m²). Conto Termico
- Netherlands: Since 2016 the SDE+ programme supports solar fields above 140 kW_{th} (200 m²) with a solar heat tariff depending on the tender round to bridge the gap between market and production price. <u>SDE+</u>
- Germany: Since 1 July 2017, utilities and cooperatives receive grants covering up to 60 % of the cost of feasibility studies and up to 50 % of the investment in new district heating networks, when at least 50 % are covered by solar, biomass or waste heat. MAP
- Slovenia: Public tenders for co-financing district heating using renewable energy sources for the period 2017 to 2020.
 Solar collector fields are funded with 350 EUR/m2 for flat plates and 500 EUR/m2 for vacuum tube collectors up to a size of 10 MW_{th} (14,000 m²) Co-funding



"Solar district heating is the most cost-effective way to decarbonise the building sector"

An increasing number of countries support installation and modernisation of district heating networks with a high share of renewables:

- Austria: Since 2000 the Austrian Energy and Climate Fund large-scale solar district heating 000 m^2 with 20 to 40 % of the investment costs depending on the size of the plant. Climate F
- France: Since June 2015 Ademe offers tenders which subsidise ng when at least 50 % is covered by solar, biomass or waste bear
- رح, عال m² Italy: Since January 2016 the nation (beforehand only up to-1
- Regular updates on the database of incentive programmes, check: \sim 140 kW_{th} (200 m²) with a solar heat tariff Netb dep
- Gern Soperatives receive grants covering up to 60 % of the cost of feasibility studie estment in new district heating networks, when at least 50 % are covered by solar, bioma IVIAP
- Slovenia: Public tenders for co-financing district heating using renewable energy sources for the period 2017 to 2020. Solar collector fields are funded with 350 EUR/m2 for flat plates and 500 EUR/m2 for vacuum tube collectors up to a size of 10 MW_{th} (14,000 m²) Co-funding

Next is Poland (NFOSiGW, the National Fund for Environmental Protection and Water Management) and the Balkan countries (World Bank and European Bank of Reconstruction and Development).



SOLAR THERMAL AIR-CONDITIONING STILL A NICHE MARKET

New commercial solar thermal cooling plants 2017/2018






Soft Loan to Fund EUR 4 Million project for air conditioning and warm water for a military hospital in Nicaragua (4,450 m² flat plate collectors and 1 MW cooling capacity).



IKEA in Singapore cool is two sales floors, a small office and a warehouse partly with 2,475 m² flat plate collectors power 880-kW absorption chiller (250 RT) (February 2018)



Gujarat State Electricity
Corporation cools his office
(1,575 m² vacuum tube
collectors, 150 tons of
refrigeration) in western India
(August 2017).



A 700 kW Fresnel system provides solar steam for process heat and air conditioning to tobacco manufacturer Japan Tobacco International in Jordan since late 2017.

Photos: S.O.L.I.D., Industrial Solar, VSM Solar

IEA SHC Solar Academy

Market stimulating factors



- Solar thermal cooling makes absolute sense when both hot water/heating and cooling demand is covered over the year
 - Yazaki, Italy, commissioned 9 systems in commercial buildings including solar hot water preparation in Italy and Spain)
- Potential to reduce electricity consumption and to avoid electricity peak loads
 - Fahrenheit, Germany: 10 kW sorption chiller at a waste heat recovery company in Dubai and TVP Solar, Switzerland: 34 TR chiller at headquarters of a logistic company in Kuwait with evacuated flat plate collecters).
- China's ambitious target (13th Five-Year-Plan): solar thermal energy to cover 2% of the cooling load in buildings by 2020. Two huge solar thermal air conditioning systems announced.
 - 40,000 m2 of flat plate solar collectors working with lithium bromide absorption chillers cooling public buildings with a floor space of 200,000 m2
 - 10,000 m2 of collector area should heat and cool the Xiaoya office and industry complex in Jinan.



Thanks for your attention!

Bärbel Epp, epp@solrico.com

www.solrico.com, www.solarthermalworld.org